

**1,064,587**\* Total Refugees and Asylum-seekers

(1,055,848 refugees | 8,739 asylum-seekers)

(average family size: 4)

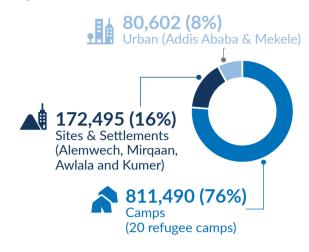
# Women & Children 54% Children (0 -17 years)

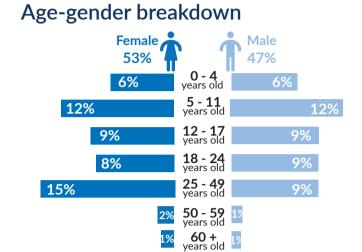
Adults (18 - 59 years) 2% 1 Elderly (60+)

#### Context

Ethiopia is the third largest refugee hosting country in Africa, home to over 1M refugees and asylum seekers—mainly from South Sudan, Somalia and Eritrea. Following the outbreak of armed conflict in Sudan (April 2023), Ethiopia is receiving thousands of forcibly displaced people at several points of entry. UNHCR and the Government of Ethiopia through the Refugees and Returnees Service (RRS), in partnership with regional authorities, other UN agencies and NGOs are working to provide safe asylum access, documentation, protection and solutions to those who need humanitarian support.

#### Population distribution





### Countries of origin

Country of origin	Total Individuals	Percentage
South Sudan	423,163	40%
Somalia	358,768	34%
Eritrea	179,234	17%
Sudan	94,135	9%
Kenya	4,035	<1%
Yemen	2,534	<1%
DR Congo	973	<1%
Syrian Arab Republic	719	<1%
Others**	1,026	<1%
Total	1,064,587	

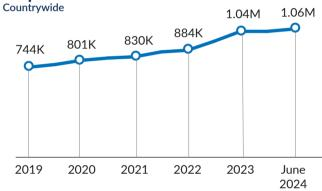
\*Others include: Burundi (190 individuals); Djibouti (59), Jordan (19)....In total refugees and asylum-seekers registered in Ethiopia come from 34 different countries

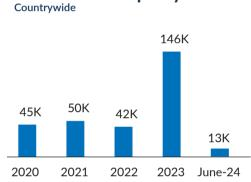
Apr May Jun Jul Aug Sep Oct Nov Dec Jan Feb Mar Apr May Jun

2,390 <sub>1,887</sub> 2,145

## Population trend

UGANDA



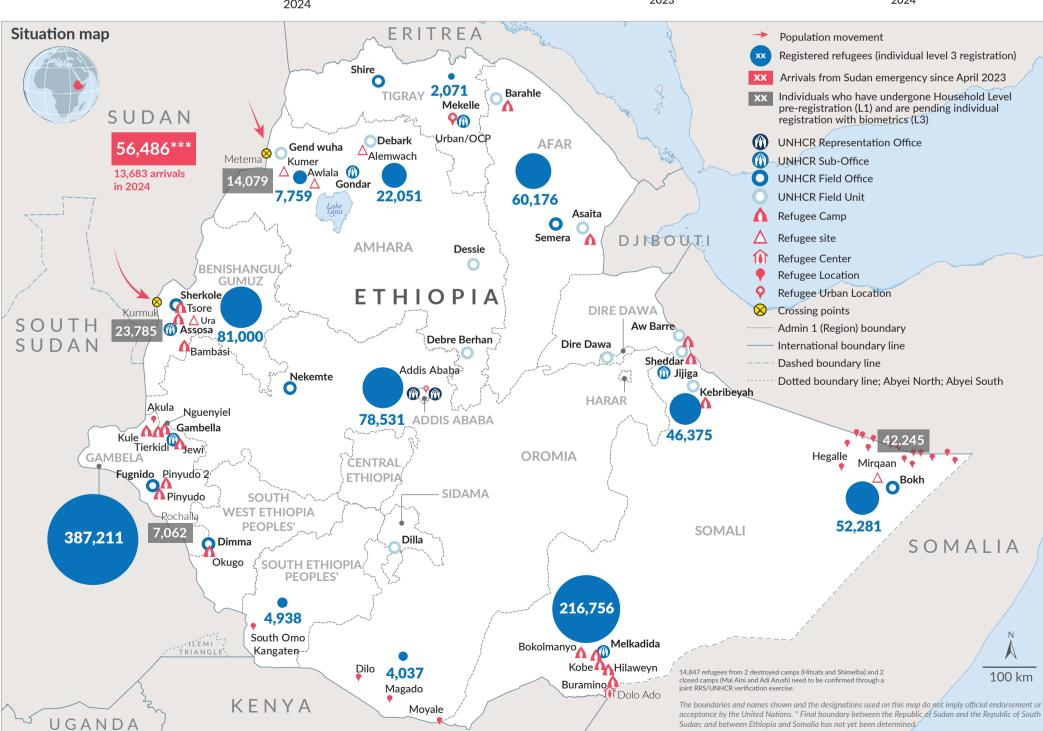


10K 8K

6K

New arrivals per year

#### Arrival trends Sudan emergency Individuals in need of international protection 16K 13,788 14K 12K



\*This includes 87,171 individuals who have undergone Household Level pre-registration (L1) and are pending individual registration with biometrics (L3)

Moyale